

RoHS COMPLIANT

1394-9F-9F-V1A

1. Description:

1394-9F-9F-V1A is a simple 9pin FireWire 400 Female to Female pass-through adapter breakout board. It brings all 9 pins of two 9-conductor 1394 FireWire 400 Female connectors to screw terminal blocks and headers for easy testing, prototyping and breadboard connection. All 9 pins of a Female connector directly connect to another Female connector. User can also use the two 5 pins headers on both sides of the breakout board to connect to breadboard or prototype PCB.

2. Features:

- All 10 pins (including Shield) of two 9-conductor FireWire 400 1394 Female connectors brought out to headers and screw terminal blocks
- All 9 pins of a 9pin FireWire 400 Female connector directly connect to another 9pin FireWire 400 Female connector.
- Various connecting method chosen by users.
- 4 mounting holes with 2mm diameter hole size
- 1.00"(25.4mm)X1.34"(34mm) board dimensions

CN1 L Z E # \$ CN2 L Z E # \$ CN2 CN2 A B 9 S CN2 6 7 8 9 S CN2 6 7 8 9 S CN2




Figure 1: Parts inside the kit (Note: the module is not assembled, user can decide which connector to use on the module.)

3. Parts:

- 1) 1pc X 1394-9F-9F-V1A PCB
- 2) 2pc X 9pin FireWire 400 Female Connector
- 3) 2pc X 5pin 0.1"(2.54mm) spacing terminal block
- 4) 2pc X 10pin 0.1"(2.54mm) header




Figure 2: Example of connecting the 1394-9F-9F-V1A on a proto PCB (Note: This picture only shows the pins spacing, actual use may not be used on a breadboard)







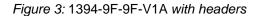




Figure 4: 1394-9F-9F-V1A with terminal blocks

Related products from eLabGuy:



1394-6F-BO-V1A



1394-9F-BO-V1A



1394-4F-BO-V1A



1394-9F-9F-V1A



1394-6F-6F-V1A